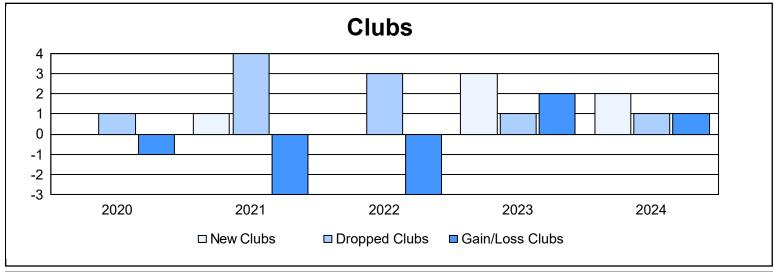
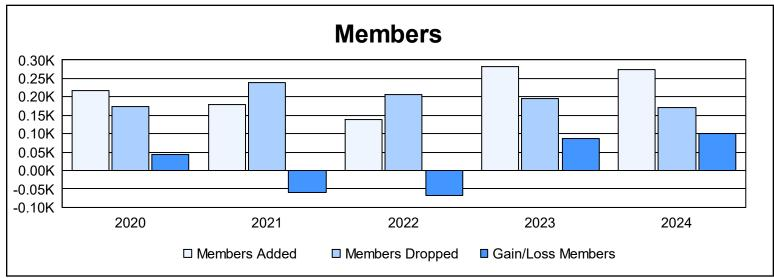
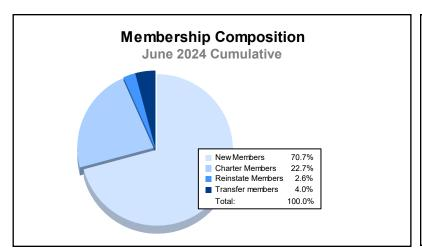
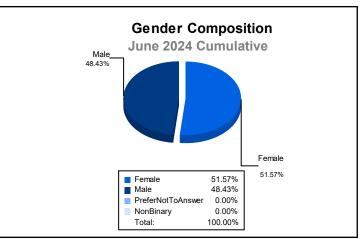
District LA 5 As of June 2024 Cumulative

Year	New Clubs	Dropped Clubs	Gain/ Loss Clubs	New Members	Charter Members	Reinstate Members	Transfer Members	Total Member Added	Total Members Dropped	Gain/ Loss Members
2019-2020	0	1	-1	181	4	13	18	216	173	43
2020-2021	1	4	-3	121	37	18	2	178	239	-61
2021-2022	0	3	-3	98	11	29	1	139	207	-68
2022-2023	3	1	2	171	82	28	1	282	196	86
2023-2024	2	1	1	193	62	7	11	273	172	101
Average	1	2	-1	153	39	19	7	218	197	20









MBR0065 Page 2 of 2 8/14/2024 5:23:44PM